



FINANCIAL MARKETS DEPARTMENT

PAGES: 7 WARSAW, August 21, 2008

POLAND WEEKLY REVIEW MACROECONOMICS AND FINANCIAL MARKETS

IN FOCUS / MACROECONOMICS	Economy slowing faster than expected	• page 2
FI RECOMMENDATION	 The rally continues Close long 0413 position. Stay receive in the front end, add on upticks. Buy 0413, sell 9x12 FRA 	• page 3
MONEY MARKET MM RECOMMENDATION	 Turbulences on cash Rate cuts are now on Pay 6M Polonia 	• page 3
FX	 Zloty weaker Volatility curve slightly higher Reduce long PLN positions against USD Hold short your and gamma 	• page 4
MARKET PRICES CONTACT LIST DISCLAIMER	Hold short vega and gamma	page 5page 6page 7

PREVIEW: The week of August 22 nd to August 28 th									
Indicator	Date of release	Period	BRE fore- cast	Consen- sus	Last	Comment			
Retail sales	Aug 26	Jul	13.9%	14.5%	14.2%	One more working day on annual basis. Business tendency indicators softer on monthly and annual basis.			
MPC decision	Aug 27	-	6.00%	6.00%	6.00%	The surprise from the real sphere, along with recent comments of the key members, suggests there will be no majority to hike. Owing to cloudier real sphere perspectives, the more dovish wing may soon opt for lower rates. We see rates on hold in the present cycle; rate cuts possible in Q2 2009, preceded already by the yield curve.			

In Focus / Macroeconomics

Economy slowing faster than expected

Industrial output rose in July by a meager 5.6% y/y, substantially below market expectations and previous reading of 7.3%; seasonally adjusted figure amounted to 4.4% y/y. The reading confirms fully our scenario of a looming slowdown. The data on wages and employment point to the same direction . Although both readings came out above the market consensus (at 11.6% y/y and 4.8% y/y respectively), the monthly variation of the growth rates lag behind the dynamics recorded in the corresponding period of the previous year.

This time, the Polish economy seems to be hit by a slowing Europe to a much greater extent as compared to the previous economic cycles. In addition, rising wages make the situation of the Polish producers worse – in the wake of easing demand producers are less likely to pass on the costs to foreign and domestic consumers. July data, with annual PPI and core PPI rate dropping to 2.3% and 1.0% respectively seem to confirm this hypothesis. On this front, lower commodity prices and strong zloty are to tame inflationary pressures in coming months when growth flatters.

Turning to the short-term forecasts, we expect both the industrial output and PPI to trend downwards in the months to come. Taking into consideration the negative difference of 2 working days in August, a very probable estimate points to a negative output in annual terms then (it will definitely propel the expectations for rate cuts).

The scenario of a cyclical slowdown and easing inflationary pressures seem to dominate the minds of financial markets participants at the moment. We share this view trying at the same time to decipher the timing of eventual rate cuts. By the way, the unfortunate comments made by a dovish Owsiak from the MPC who claimed that the Committee would cut the rates no sooner than in first quarter of 2009 has been already challenged by the markets today.

A fairly strong confirmation to our hypothesis came along with the publication of MPC "Minutes" on late Thursday. They explicitly show that the majority of members were opposing rate hikes citing strong zloty appreciation and expected economic slowdown accompanied by the effects of recent hikes. They also point to the fact that too aggressive monetary policy may lead to stronger currency and lower exports (much the same rhetoric as the one followed by the Czech National Bank; the only one exception is that they have already lowered interest rates...) and rising tension in the balance of payments. Those factors made the majority of the MPC to adopt a wait-and-see stance (likely to have been tilted since then towards more loose monetary policy).

MEDIUM-TERM FORECATS

Indicator	2006	2007	2008	2009
GDP y/y (%)	6.1	6.5	5.1↓	4.0
Inflation rate (%, avegage)	1.0	2.4	4.5	3.7
Current account (% of GDP, average) Unemployment rate (end-of-	-2.1	-4.5	-4.6	-5.3
year)	14.9	11.4	9.8	9.6
NBP repo rate (end-of-year)	4.00	5.00	6.00	5.25↓

Indicator		2008	2009		
	Q2	Q3	Q4	Q1	Q2
GDP y/y (%)	5.3	4.7	4.0	3.8	3.8
Inflation rate (%, average)	4.3	4.7↓	4.0↓	3.9	3.7
NBP repo rate (end-of-quarter)	6.00	6.00	6.00	6.00	5.75↓

Bold denotes chages from the last release with arrows showing the direction of chages

PAGE 2 August 21, 2008

Fixed Income

The rally continues

So the yields fell down by another 15-20bp this week and we're some 100bp lower than the highs we observed six weeks ago. It seems that it is right time for the correction in the downside trend. Even though recent economic data release support our view of oncoming slowdown and vanishing chances for further rate hikes this year, we decided to reduce our receive positions, especially in the 5y sector. We see curve steepening in the near future, so we see biggest value in the front of the curve - 1y and 2y. Wibors still have some room to ease, and from that perspective 9x12 above main rate seems attractive to receive. If next month CPI figure doesn't exceed 5% and industrial production continues to slow, market should price in next year's rate cuts more aggressively.

RECOMMENDATION:

Close long 0413 position. Stay receive in the front end, add on upticks.

AUCTIONS

	next auc.	offer	avg yield last	last auction date
13 Week T-bills	-	-	6.061%	4/14/2008
26 Week T-bills	-	-	6.220%	4/14/2008
52 Week T-bills	9/8/2008	-	6.490%	8/18/2008
2Y T-bond OK0710	12/3/2008	-	6.471%	8/6/2008
5Y T-bond PS0413	9/3/2008	-	6.155%	5/7/2008
10Y T-bond DS1017	10/8/2008	-	6.054%	4/9/2008
20Y T-bond WS0922	9/12/2008	-	6.080%	5/14/2008

Money Market

Turbulences on cash

Rates cuts are now on

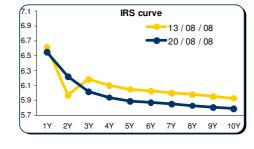
Some turbulence on cash depended most probably on the deposit rollovers that MinFin makes for short periods. Probably information they had given to the central bank before last OMO did not materialized in reality. Hence, cost of carry was around 50 bps above the main market rate. It should be back to normal tomorrow.

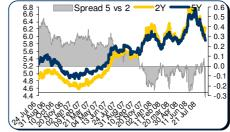
High wages (11.6%) completely ignored. Lower IO (5.6% vs 7.8% expected) triggered rates cuts expectations. Situation is fresh so all we can say is that PLN OIS curve discounts two 25 bps cuts during the first half of next year. Now we have to answer the question what is the probability of this scenario.

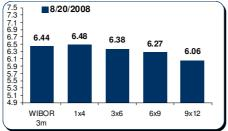
RECOMMENDATION:

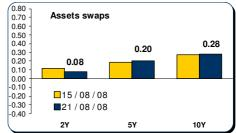
FIXED INCOME & MONEY MARKET CHARTS

Pay 6M Polonia









PAGE 3 August 21, 2008

Foreign Exchange

Zloty weaker

During last week the zloty has continued to weaken, EUR/PLN turned back slightly above our previous resistance at 3.3456 and settled near 3.3170 level. USD/PLN has followed the same pattern breaking our resistance placed at 2.2450 and changed its direction at 2.2752 levelling off today near 2.2450.

Volatility curve slightly higher

EUR/PLN 1M volatility has declined recently by 0.30 to 6.90, while 1Y remained unchanged at 6.40. USD/PLN 1M has dropped from 13.25 last Thursday to 12.75 with 1Y being stable at 12.50.

RECOMMENDATION:

SPOT

Main supports / resistances: EUR/PLN: 3.2800 / 3.3500 USD/PLN: 2.1900/ 2.2750

long PLN positions against USD

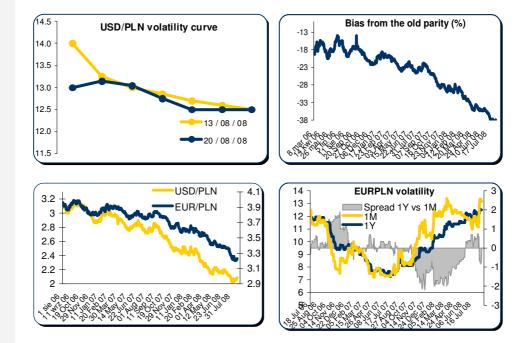
EUR/USD is a key driver for the C4 at the moment. We expect the pull back of the current USD rally. If we are right, the PLN should get stronger, and the USD/PLN should be the main beneficent of this move. We looking for pull back to 2,1800 and set s/l at 2,2700.

Hold short vega and gamma

OPTIONS

Keep short vega and gamma anticipating probable volatility curve mean-reverting.

FX CHARTS



PAGE 4 August 21, 2008

MARKET PRICES UPDATE

MONEY MARKET RATES

,	loney market rates (Closing mid-market levels)									
date	3	M	6	M	1	Υ				
	FXSW	WIBOR	FXSW	WIBOR	FXSW	WIBOR				
13/08/08	6.39%	6.36%	6.49%	6.49%	6.58%	6.59%				
14/08/08	6.45%	6.43%	6.53%	6.53%	6.64%	6.65%				
18/08/08	6.30%	6.43%	6.35%	6.53%	6.34%	6.65%				
19/08/08	6.43%	6.44%	6.36%	6.54%	6.32%	6.64%				
20/08/08	6.32%	6.44%	6.35%	6.54%	6.29%	6.64%				

FRA MARKET RATES

FRA Market	Rates (Clo	sing mid-ma	arket levels)		
date	1X4	3X6	6X9	9X12	6X12
13/08/08	6.54%	6.49%	6.40%	6.17%	6.35%
14/08/08	6.53%	6.48%	6.37%	6.17%	6.31%
18/08/08	6.53%	6.48%	6.38%	6.19%	6.33%
19/08/08	6.50%	6.45%	6.35%	6.13%	6.29%
20/08/08	6.51%	6.48%	6.39%	6.18%	6.33%

FIXED INCOME MAR-KET RATES

Fixe	Fixed Income Market Rates (Closing mid-market levels)									
C	date	1	1Y		Υ 2Υ		5Y		10Y	
		WIBOR	TB	IRS	OK0709	IRS	PS0511	IRS	DS1017	
13	3/08/08	6.59%	5.08%	5.57%	5.29%	5.72%	5.69%	5.73%	5.76%	
14	4/08/08	6.65%	5.05%	5.57%	5.29%	5.71%	5.68%	5.72%	5.76%	
18	8/08/08	6.65%	5.05%	5.57%	5.34%	5.71%	5.67%	5.71%	5.76%	
19	9/08/08	6.64%	5.05%	5.56%	5.30%	5.71%	5.65%	5.72%	5.75%	
20	า/กล/กล	6 64%	5.03%	5.56%	5.34%	5 70%	5 68%	5 70%	5 75%	

PRIMARY MARKET RATES

Last Primary Market Rates									
	au. date	maturity	avg price	avg yield	supply	demand	sold		
52W TB	08/08/18	08/08/18	93.842	6.49%	500	2330	500		
OK0710	08/08/06	10/07/25	88.390	6.47%	1800	3724	1830		
PS0413	08/04/07	13/04/25	96.211	6.16%	1800	3129	1800		
DS1017	08/07/09	17/10/25	91 480	6 50%	700	2461	705		

FX VOLATILITY

USD/PLN 0-delta stradle						lta RR	25-del	ta FLY
date	1M	3M	6M	1Y	1M	1Y	1M	1Y
13/08/08	13.25	12.85	12.70	12.50	1.00	1.00	0.30	0.35
14/08/08	13.25	12.85	12.70	12.50	1.00	1.00	0.30	0.35
18/08/08	13.35	13.00	12.70	12.50	1.25	1.00	0.30	0.35
19/08/08	13.25	12.85	12.60	12.50	1.25	1.00	0.30	0.35
20/08/08	13.15	12.75	12.50	12.50	1.00	1.00	0.30	0.35

PLN SPOT PER-FORMANCE

PLN spot performance									
date	USD/PLN	EUR/PLN	bias						
13/08/08	2.0509	3.2026	-38.64%						
14/08/08	2.0665	3.2170	-38.29%						
18/08/08	2.0600	3.2100	-38.45%						
19/08/08	2.0777	3.2192	-38.14%						
20/08/08	2.0875	3.2305	-37.89%						

Note: parity on 11/04/00 – USD= 4.3806, EUR=4.2196, basket share 50:50

PAGE 5 August 21, 2008

Mid-market volatility of vanilla option strategies

Contact Details

Forex (BREX) - FX Spot & Options

BRE BANK SA Mar

Marcin Turkiewicz (+48 22 829 01 84) Marcin.turkiewicz@brebank.pl Jakub Wiraszka (+48 22 829 01 73)

Tomasz Chmielarski (+48 22 829 01 78)

UI. Senatorska 18

00-950 Warszawa P.O. Box 728 Poland

Fixed Income (BREP) - FRA, IRS, T-Bonds, T-Bills

Łukasz Barwicki (+48 22 829 01 93) Lukasz.barwicki@brebank.pl Paweł Białczyński (+48 22 829 01 86)

MM (BREP) - MM, FX Swaps

Bartlomiej Małocha (+48 22 829 01 77) Bartlomiej.malocha@brebank.pl Tomasz Wołosz (+48 22 829 01 74)

Structured Products (BREX)

Reuters Pages: BREX, BREY, and BRET Jaroslaw Stolarczyk (+48 22 829 01 67) Jaroslaw.stolarczyk@brebank.pl Jacek Derezinski (+48 22 829 01 69)

Institutional Sales (BRES)

Bloomberg: BRE Inga Gaszkowska-Gębska (+48 22 829 12 05)

SWIFT: BREXPLPW

Research

Ernest Pytlarczyk (+48 22 829 01 66) Research@brebank.pl

Marcin Mazurek (+48 22 829 0183) Radosław Cholewiński (+48 22 829 12 07)

www.brebank.pl

Financial Markets Department

Phone (+48 22 829 02 03) Fax (+48 22 829 02 45)

Treasury Department

Phone (+48 22 829 02 02) Fax (+48 22 829 02 01)

Financial Institutions Department

Phone (+48 22 829 01 20) Fax (+48 22 829 01 21)

Back Office

Phone (+48 22 829 04 02) Fax (+48 22 829 04 03)

Custody Services

Phone (+48 22 829 13 50)

Fax

PAGE 6 August 21, 2008

Disclaimer

Distribution and use of this publication

The review note is based on the information available to the public. This review note is provided to you for information purposes only and is not intended as advice on any particular matter or as recommendation, offer or solicitation for purchase of sale of any financial instrument and should not be taken as such. BRE Bank SA, its directors, officers, executives, managers, servants or agents expressly disclaim all liability to any person in respect of anything, and in respect of the consequences of anything, done or omitted to be done, wholly or partly, in reliance upon the whole or any part of the contents of this review note. The opinions and estimates contained herein reflect the current judgment of the author(s) on the date of this document and are subject to change without notice. The opinions pointed in review do not necessarily correspond to the opinions of BRE Bank SA. The past performance of financial instruments is not indicative of future results. No assurance can be given that any financial instrument or issuer described herein would yield favourable investment results. No client or other reader should act or refrain from acting on the basis on any matter contained in it without taking specific independent professional advice on the particular facts and circumstances in issue. Copyright protection exists in this publication and it may not be, even partially, reproduced of distributed without the prior written agreement with BRE Bank SA.

PAGE 7 August 21, 2008