



FINANCIAL MARKETS DEPARTMENT

PAGES: 7 WARSAW, JULY 2, 2009

POLAND WEEKLY REVIEW MACROECONOMICS AND FINANCIAL MARKETS

IN FOCUS / MACROECONOMICS	 Polish FinMin sees lower inflation in June Marginal growth of PMI 	• pages 2
FIXED INCOME FI RECOMMENDATION	 Who is right about CPI? Stay receive in ASW, stay receive in OIS, outright neutral. 	• pages 3
MONEY MARKET MM RECOMMENDATION	 Half year end did not disturb the MM much Bullish CPI projection by the MinFin Sell 1M polonia. 	• page 4
FOREIGN EXCHANGE FX RECOMMENDATION	 Zloty stronger Implied volatility lower Sell upticks Sell gamma 	• page 5
MARKET PRICES CONTACT LIST DISCLAIMER	con gamma	• page 6 • page 7 • page 8

PREVIEW: The week of June 3 rd to July 9 th								
Indicator	Indicator Date of Pe- BRE Consen- Last Comment							
NO SIGNIFICANT RELEASES								

In Focus / Macroeconomics

Polish FinMin sees lower inflation in June

As the market consensus stood at 3.6%, FinMin's inflation forecast of 3.4% proved to be a real shocker for both analysts and investors (the yields rose by about 15bps across the curve). As for the breakdown, FinMin's forecast hinges on an estimated pronounced drop in food prices of 1.5% m/m, which contrasts with our estimate of unchanged prices in this category. The FinMin's estimates of core inflation are pretty much in line with analyst consensus of 2.7%.

We see a significant upside risk for FinMin's inflation forecast related to the estimates of very volatile food prices (inflation basket had been, as usual, expanded with seasonal fruits and vegetables starting in June). Taking into account our estimates of food and tobacco prices in June, which we still believe in, inflation may well rise up to 3.9% y/y. Thus, the final reading would prove to be even more shocking for the market as the FinMIn's forecast.

Turning to the mid-term perspectives, we see inflation to decline at a very slow pace this year and a more pronounced drop in annual inflation rate in 2010 owing to high statistical base effects. The risk to this scenario is skewed upwards, as one cannot rule out VAT rate hikes next year. As far as the monetary policy is concerned, we see the easing cycle coming to the end (at most one corrective rate cut in Autumn). However, rate hikes are very unlikely to materialize before 2010.

Marginal growth of PMI

June saw only marginal growth of the Polish PMI. It advanced to 43.0pts. from 42.5pts. a month ago. The index describing current production noted progress of the same scale. After a quite abrupt rebound at the beginning of the year, Polish purchasing managers seem to lag behind the respondents in the euro zone (see both PMI and Ifo Index) and growth rate of the PMI has recently lost momentum.

It seems that Polish PMI has been lately kept in check by deteriorating credit conditions (not only the unprecedented rise of the WIBOR rates after the consecutive cuts, but also tapping the volume of credit). Moreover, Polish respondents do not have to automatically react to some bits of optimism abroad (still no confirmation in hard data). In these circumstances we expect PMI momentum to lag behind as long as business confidence abroad is driven mainly by expectations. That is why we expect PMI to start improving swiftly as soon as current assessment of the economy goes decisively north, but this requires green shoots to constitute for good in the hard data.

MID-TERM FORECATS

Indicator	2006	2007	2008	2009	2010
GDP y/y (%)	6.1	6.5	4.8	0.0	2.0
Inflation rate (%, average)	1.0	2.4	4.3	3.4	1.8
Current account (% of GDP, average)	-2.1	-4.5	-5.3	-1.0↑	-2.9↑
Unemployment rate (end-of-year)	14.9	11.4	9.5	12.8	13.5
NBP repo rate (end-of-year)	4.00	5.00	5.00	3.25	3.75

Indicator	2008		2009			
	Q3	Q4	Q1	Q2	Q3	Q4
GDP y/y (%)	4.7	2.9	8.0	-0.7	-1.1	0.5
Inflation rate (%, average)	4.7	3.8	3.2	3.6	3.5	3.4
NBP repo rate (end-of-quarter)	6.00	5.00	3.75	3.50	3.25	3.25

Bold denotes chages from the last release with arrows showing the direction of chages

PAGE 2 July 2, 2009

Fixed Income

Who is right about CPI?

The main event in the FI market was the release of Ministry of Finance's CPI forecast. To general surprise (we expected 3.9% y/y) CPI is to fall to 3.4% (from 3.6% previous month). Reaction was very positive, curve moved down some 10 bp. in 2y IRS and even more in 10y IRS as curve is flattening a lot. Wibor rates are also coming lower and they are 23 bp lower from the cut. Sentiment is positive, which comes from generally stable demand on the primary market, relatively small volatility and strengthening in PLN. For this week we are staying neutral, we think that curve flattening is premature, we also see high risk to the CPI release that is why we are not participating in the move down in yields. If anything we will be paying 2y IRS or 1y1y IRS on the dips. We also like holding 0711 in ASW and maintain our view about OIS.

RECOMMENDATION:

Stay receive in ASW, stay receive in OIS, outright neutral.

AUCTIONS

	next auc.	offer	avg yield last	last auction date
13 Week T-bills	-	-	6.142%	12/9/2008
26 Week T-bills	-	-	4.456%	5/4/2009
52 Week T-bills	7/6/2009	-	4.495%	6/22/2009
2Y T-bond OK0112	8/5/2009	-	5.410%	6/3/2009
5Y T-bond PS0414	7/15/2009	-	5.783%	6/3/2009
10Y T-bond DS1019	9/9/2009	-	6.340%	5/20/2009
20Y T-bond W S0429	9/9/2009	-	6.340%	5/20/2009

Money Market

Half year end did not disturb the MM much

Bullish CPI projection by the MinFin

The new reserve started with nice surplus and short rates slightly below the main rate. Half year end did not disturb the market much; however activity was significantly restricted for MM. If the surplus of the cash will be sustained, there are huge chances for another cheap month, which is reflected in current OIS curve. Huge amount of the money bills the central bank is forced to offer to keep the market square, will be probably under bided (mainly due to psychological reasons), and therefore supporting low carry.

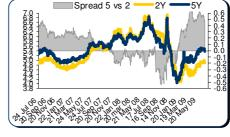
CPI projection made by the MinFin (3.4% versus 3.6% consensus) triggered bullish sentiment despite of the MPC member's comments that the easing cycle is nearly done. We still think that one more cut is coming after summer which along with the cheap carry gives bullish outlook for OISs.

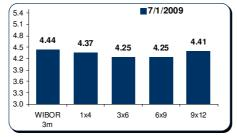
RECOMMENDATION:

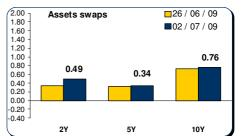
FIXED INCOME & MONEY MARKET CHARTS

Sell 1M polonia.









PAGE 3 July 2, 2009

Foreign Exchange

Zloty stronger

This week zloty has opened at 4.5200 and strenghtened to 4.3450. Improving in both regional and global sentiment were reasons

Implied volatility lower

Few weeks of range trading plus lower spot made EURPLN curve hit new low with all curve flat at 15.00.

RECOMMENDATION:

SPOT

Main supports / resistances: EUR/PLN: 4.2600 / 4.5200 USD/PLN: 3.9600 / 3.3000

Sell upticks

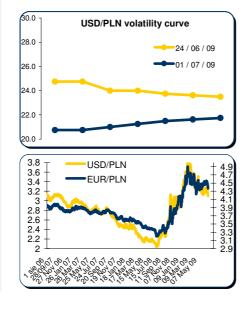
Good sentiment all over the world plus thin summer market are Zloty chances to touch Fibonacci 4.26. Market is pretty short so we will be looking for selling upticks 4.45/4.48.

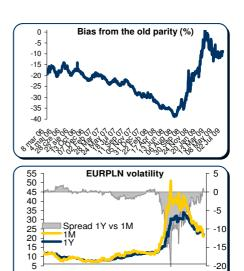
Sell gamma

OPTIONS

Curve is much lower but we still see chance for short gamma trade to be profitable For hedging we suggest buying KO options as it is cheaper due to barrier pricing on high volatility market.

FX CHARTS





MARKET PRICES UPDATE

MONEY MARKET RATES

Money mark	Money market rates (Closing mid-market levels)									
date	3M		6	М	1	1Y				
	FXSW	WIBOR	FXSW	WIBOR	FXSW	WIBOR				
25/06/09	4.33%	4.63%	4.52%	4.65%	4.71%	4.90%				
26/06/09	4.32%	4.62%	4.54%	4.65%	4.70%	6.59%				
29/06/09	4.38%	4.47%	4.50%	6.49%	4.68%	4.73%				
30/06/09	4.30%	4.45%	4.52%	4.53%	4.72%	4.72%				
01/07/09	4.25%	4.44%	4.50%	4.53%	4.70%	4.72%				

FRA MARKET RATES

FRA Market	: Rates (Clo	sina mid-m	arket levels			
date	1X4	3X6	6X9	9X12	6X12	
25/06/09	4.51%	4.31%	4.29%	4.44%	4.45%	
26/06/09	4.51%	4.31%	4.29%	4.44%	4.46%	
29/06/09	4.47%	4.25%	4.23%	4.40%	4.42%	
30/06/09	4.46%	4.29%	4.31%	4.45%	4.49%	
01/07/09	4.43%	4.31%	4.29%	4.46%	4.49%	

FIXED INCOME MAR-KET RATES

Fixed Income Market Rates (Closing mid-market levels)									
date	1	1	2	2 Y	5	ΣY	10	0Y	
	WIBOR	TB	IRS	OK0709	IRS	PS0511	IRS	DS1017	
25/06/09	4.90%	4.60%	4.93%	5.39%	5.48%	5.88%	5.66%	6.44%	
26/06/09	6.59%	4.59%	4.93%	5.27%	5.47%	5.80%	5.63%	6.36%	
29/06/09	4.73%	4.49%	4.97%	5.31%	5.49%	5.79%	5.65%	6.31%	
30/06/09	4.72%	4.39%	4.98%	5.40%	5.45%	5.78%	5.52%	6.29%	
01/07/09	4.72%	4.39%	4.89%	5.38%	5.38%	5.72%	5.47%	6.23%	

PRIMARY MARKET RATES

Last Primary Market Pates									
	au. date	maturity	avg price	avg yield	supply	demand	sold		
52W TB	09/06/29	09/06/29	95.653	4.50%	1200	4663	1200		
OK0112	09/07/01	12/01/25	87.362	5.41%	4500	4431	4006		
PS0414	09/06/03	14/04/26	99.835	5.78%	1000	1614	971		
DS1017	09/04/08	19/10/25	94.460	6.22%	2500	4846	1820		

FX VOLATILITY

	25-de	ta RR	25-del	25-delta FLY				
date	1M	ЗМ	6M	1Y	1M	1Y	1M	1Y
25/06/09	23.75	23.75	23.50	23.25	3.50	5.10	1.25	1.25
26/06/09	22.50	23.00	22.75	22.75	3.25	5.00	1.25	1.25
29/06/09	21.75	22.25	22.25	22.50	3.00	5.00	1.25	1.25
30/06/09	21.25	21.75	21.75	22.00	2.75	4.75	1.25	1.25
01/07/09	20.75	21.25	21.50	21.75	2.75	4.75	1.25	1.25

PLN SPOT PER-FORMANCE

PLN spot pe	PLN spot performance							
date	USD/PLN	EUR/PLN	bias					
25/06/09	3.2345	4.5166	-10.92%					
26/06/09	3.2110	4.5073	-9.65%					
29/06/09	3.2084	4.4908	-8.91%					
30/06/09	3.1733	4.4696	-9.34%					
01/07/09	3.1375	4.4157	-8.83%					

Note: parity on 11/04/00-USD=4.3806, EUR=4.2196, basket share 50:50 Mid-market volatility of vanilla option strategies

Contact Details

Forex (BREX) - FX Spot & Options

BRE BANK SA

Marcin Turkiewicz (+48 22 829 01 84) Marcin.turkiewicz@brebank.pl Jakub Wiraszka (+48 22 829 01 73)

Ul. Senatorska

18

00-950 Warszawa P.O. Box 728 Poland Fixed Income (BREP) - FRA, IRS, T-Bonds, T-Bills

Łukasz Barwicki (+48 22 829 01 93) Lukasz.barwicki@brebank.pl

Paweł Białczyński (+48 22 829 01 86)

Tomasz Chmielarski (+48 22 829 01 78)

MM (BREP) - MM, FX Swaps

Bartlomiej Małocha (+48 22 829 01 77) Bartlomiej.malocha@brebank.pl

Tomasz Wołosz (+48 22 829 01 74)

Structured Products (BREX)

Reuters Pages: BREX, BREY, and BRET Jaroslaw Stolarczyk (+48 22 829 01 67) Jaroslaw.stolarczyk@brebank.pl Jacek Derezinski (+48 22 829 01 69)

Institutional Sales (BRES)

Bloomberg: BRE Inga Gaszki

Inga Gaszkowska-Gębska (+48 22 829 12 05)

SWIFT: BREXPLPW <u>Research</u>

Ernest Pytlarczyk (+48 22 829 01 66) Research@brebank.pl

Marcin Mazurek (+48 22 829 0183)

www.brebank.pl

Financial Markets Department

Phone (+48 22 829 02 03) Fax (+48 22 829 02 45)

Treasury Department

Phone (+48 22 829 02 02) Fax (+48 22 829 02 01)

Financial Institutions Department

Phone (+48 22 829 01 20) Fax (+48 22 829 01 21)

Back Office

Phone (+48 22 829 04 02) Fax (+48 22 829 04 03)

Custody Services

Phone (+48 22 829 13 50)

Fax

Page 6 July 2, 2009

Disclaimer

Distribution and use of this publication

The review note is based on the information available to the public. This review note is provided to you for information purposes only and is not intended as advice on any particular matter or as recommendation, offer or solicitation for purchase of sale of any financial instrument and should not be taken as such. BRE Bank SA, its directors, officers, executives, managers, servants or agents expressly disclaim all liability to any person in respect of anything, and in respect of the consequences of anything, done or omitted to be done, wholly or partly, in reliance upon the whole or any part of the contents of this review note. The opinions and estimates contained herein reflect the current judgment of the author(s) on the date of this document and are subject to change without notice. The opinions pointed in review do not necessarily correspond to the opinions of BRE Bank SA. The past performance of financial instruments is not indicative of future results. No assurance can be given that any financial instrument or issuer described herein would yield favourable investment results. No client or other reader should act or refrain from acting on the basis on any matter contained in it without taking specific independent professional advice on the particular facts and circumstances in issue. Copyright protection exists in this publication and it may not be, even partially, reproduced of distributed without the prior written agreement with BRE Bank SA.

Page 7 July 2, 2009