



#### FINANCIAL MARKETS DEPARTMENT

PAGES: 8

WARSAW, SEPTEMBER 10, 2010

# **POLAND WEEKLY REVIEW** MACROECONOMICS AND FINANCIAL MARKETS

IN FOCUS / MACROECONOMICS	• 2011 budget draft - revenue seeking, not a slight sign of a reform	• pages 2-3
FIXED INCOME	<ul> <li>Front end pushing higher</li> <li>Macro data to confirm the move</li> </ul>	• page 3
MONEY MARKET	<ul> <li>Repo with the central bank looses any meaning</li> <li>50 bps prevention hike in market scenario now</li> </ul>	• pages 3-4
FOREIGN EXCHANGE	<ul> <li>Zloty stable</li> <li>Volatility bit lower</li> </ul>	• page 5
MARKET PRICES CONTACT LIST DISCLAIMER		•page 6 •page 7 •page 8

PREVIEW: The week of September 10 <sup>th</sup> 2010 to September 16 <sup>th</sup> 2010							
Indicator	Date of release	Pe- riod	BRE forecast	Consen- sus	Last	Comment	
C/A min EUR	Sep 10	Jul	-1200	-880	-1004	Lower EU current transfer (250mld from 1200 total), high EU contribution. Lower growth of industrial output, moderate auto production and low durable goods output speak in favor of lower imports and exports.	
M3 supply y/y	Sep 14	Aug	9.2%	8.6%	7.8%	Low base form the last year.	
CPI inflation y/y	Sep 14	Aug	2.2%	2.2%	2.0%	MinFin's forecast at 2.1%. However, we bet on a higher reading basing on business tendency indicators.	
Employment y/y	Sep 16	Aug	1.6%	1.7%	1.4%	Lower business tendency indicators, Growing base connected with a turnaround in the labor market last year. Monthly growth close to 0.1% m/m, seasonal hiring flat or reversed.	
Wages y/y	Sep 16	Aug	4.7%	4.0%	2.1%	One working day more on annual basis. We were misled by the KGHM bonus payments, expected in August but already paid out in September.	

Please read the disclaimer at the end of this document

## In Focus / Macroeconomics 2011 budget draft - revenue seeking, not a slight sign of a reform

After wide-spread rumors on the draft budget for 2011 commented in the press, we finally got the whole document. The government expects to reap PLN 273.3bn of income and to spend PLN 313.4bn. Compared to this year's expected figures, income is expected to increase by 9.6% and spending by 4.1%.

The income side of the budget relies on quite conservative assumptions: 3.5% GDP growth, 2.3% CPI expansion and 3.3% bigger labor fund (growth of employment times real wage growth). The fresh issues in income side are minor systemic changes in VAT tax (ad hoc temporary increase by 1pp.) and quite optimistic assumptions on expected dividend payments (hard to negate the plan as the Treasury Ministry has powers to push for the dividend it needs). The spending side seems thrifty, although it is sometimes backed by dubious assumptions. The most striking case is a lower outflow for the Social Security Fund (FUS) than a year ago – to this end the government accepted to wind down some of the reserves and cuts in social benefits (funeral relief); for some reason the same story applies to agricultural security fund (KRUS), which used to be money-sucking fund. Lower growth of wages was also achieved through wage freeze in public administrations (excluding teachers to whom the government owes promised pay rises).

The accompanying EU budget is going to be set with a deficit of PLN 16.2bn. Netting out the privatization revenues with the transfer to open pension funds leaves the central budget net borrowing needs at 72.9bn (one should bear in mind that the government lowered the borrowing needs by adding to the revenue side a planned savings stemming from better management of liquidity, PLN 19.8bn sharp). Along with the other deficit-generating entities within the whole government sector (local authorities, to some extent the Road Fund) the net borrowing needs of the whole sector are likely to be much higher (at least +20bn); gross borrowing needs of the whole sector are estimated at PLN 171.5bn.

At first sight, the deficit figure itself is positive news (the government has made it go even lower than in the previous announced mid-term plan). However, one cannot resist a feeling that the budget was zipped by one-off measures, taking deliberately such a social-neutral form just before the local (2010) and parliamentary elections (2011). And it seems not the point right now as investors are slowly changing focus from liquidity measures (in which this budget draft seems a masterpiece) to long-term structural issues (almost non-existent in the bill...). It will not be enough though to trigger a sell on Polish bonds as Poland still shines in terms of GDP growth and global reallocation towards higher yielding emerging markets' assets seems far from being over. Investors (and rating agencies as well) are focused on 2012 onwards when the temporary impulses for growth will fade, and the problem of ageing population and rising public debt will become a serious issue.

And as for the weakest points of the drafts, there are the following:

- no systemic changes which may affect the growth of expenditure side (pension reform, agricultural pension system etc.),

- a tendency of the government to move some entities out from the central budget to the general government sector, where it has less room for control; we end up in a situation in which frequently published central deficit is close to 3% of GDP, whereas the opaque government sector generates 8% deficit and in a big ticket announcement – e. g. in 2009,

- dubious size of the subsidy to the Social Security Fund (FUS); it is possible that the ensuing deficit will be covered by bank loans.

#### FINANCIAL MARKETS DEPARTMENT, BRE BANK SA

	Indicator		2007	2008	2009	2010	2011
MID-TERM FORECATS	GDP y/y (%)	GDP y/y (%)				3.6	4.2
	Inflation rate (%, average)	Inflation rate (%, average)				2.8	3.5
	Current account (% of GDP, averag	Current account (% of GDP, average)				-1.8	-2.9
	Unemployment rate (end-of-year)	Unemployment rate (end-of-year)				12.1	10.9
	NDD range rate (and of year)	NBP repo rate (end-of-year)				<b>4.00</b> ↑	4.50
	INBP reportate (end-or-year)		5.00	5.00	3.50	00	4.50
	NBP reporate (end-oi-year)		0.00	5.00	0.00	4.00	4.00
	Indicator		2009	3.00	0.00	2010	4.50
		Q3		Q1	Q2		4.30 Q4
		Q3 1.7	2009			2010	
	Indicator		2009 Q4	Q1	Q2	2010 Q3	Q4

### **Fixed Income**

*Front end pushing higher Front end pushing higher Front end pushing higher Volatility increased a little on the FI market over last week. Beginning of the week brought some correction of previous weakening move, mainly based on some rebound on core markets. However that didn't last long, and rates pushed back higher to previous week's highs. That also resulted in some flattening of the curve, both in 2y5y and 5y10y sectors. Front end of the curve was definitely under biggest pressure, as market has already fully priced in 25bp hike within next two months and a small probability of even more tightening. 2x5s and 3x6s FRA traded at 4.06% i 4.13% respectively. Yet spot Wibor rates didn't move at all, which somehow limits room for further weakening.* 

Macro data to confirm the move Ministry of Finance has successfully placed 3bio of 5y benchmark bond on Wednesday, with b/c ratio at 2.5

Next week's announcement of economic data will be the key for further direction for the market, especially for the front end of the curve. Our estimates suggest that data should confirm what's currently priced in in the curve. However as rate tightening scenario has been quite repriced over past week, reading worse than currently expected, especially in terms of inflation, could easily result in some pullback on the curve. Longer maturities will likely continue to follow global sentiment.

It seems that the tendencies we've observed this week, i.e. pressure on the front end and flatter curve are likely to continue, as long as the find confirmation in the economic data, and possibly some more hawkishness from the MPC.

#### avg yield last auction **AUCTIONS** next auc. offer date last 13 Week T-bills 12/9/2008 6.142% 26 Week T-bills 4.456% 5/4/2009 52 Week T-bills 9/13/2010 3.939% 8/30/2010 2Y T-bond OK1012 10/6/2010 4.672% 9/1/2010 5Y T-bond PS0415 10/13/2010 5.431% 9/6/2010 10Y T-bond DS1020 9/15/2010 5.790% 6/16/2010 20Y T-bond WS0429 9/23/2009 9/15/2010 6.170%

### **Money Market**

Repo with the central

bank looses any meaning

Cost of carry stable just below 3%. Surplus of the cash in the system as of now reaches 4 billion pln and tomorrow the central bank will certainly try to sterilize it during the open market operation. We can expect the supply of the money bills around 85 billion pln.

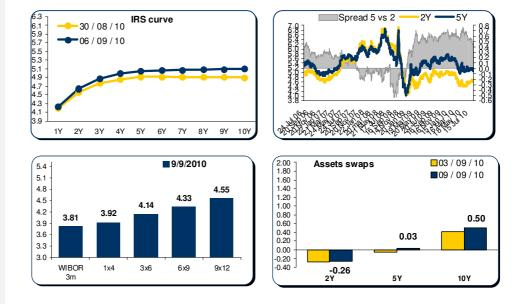
3M repo again only symbolic in size (100 mio pln) and even more symbolic in demand (49 mio pln). Right now there is only 650 mio pln coming from the previous auctions. 400 mio out of this amount is maturing next week.

FINANCIAL MARKETS DEPARTMENT, BRE BANK SA

50 bps prevention hike in market scenario now

This week bearish sentiment exploded after the rumour that 50 bps prevention hike can be done soon just to avoid the longer cycle. If this would be the case the short end has still long way to go. It would be quite bullish for bonds though.

#### FIXED INCOME & MONEY MARKET CHARTS



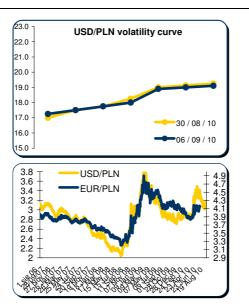
# Foreign Exchange

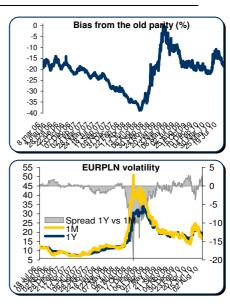
Zloty stable	This week Zloty has been traded in narrow 4 big figures range, with bottom marked at 3.92 and top at 3.96. When compared to major markets one may say: surprisingly stable. Numerical it is 1% of EURPLN's range against to 2% range of EURUSD and 3% of EURJPY crosses. It may incline brave thesis that Zloty has gained some immunity for external factors. At least for now. What was behind core markets volatility? Lowering European bonds valuation and U.S. Beige Book announcement confirming lower probability of double-dip.
Volatility bit lower	Again, combination of lower spot furthermore traded in narrow range (weekly historical volatility about 6%) and mixed outer signals left curve almost untouched. Short end has been traded in 10.5-11% range (1M), and we have notice slight slip on long end – 1Y from 12.35 to 12.1. Other Zloty benchmarks were traded: 3M 25D EURPLN RR at 3.0%, 3M EURPLN vs. USDPLN spread at 6.75%.
Short-term forecasts:	<ul> <li>SPOT</li> <li>Main supports / resistances: EUR/PLN: 3.9000 / 4.0500 USD/PLN: 2.9800 / 3.1500</li> <li>External factors, usually only PLN driver these days, have given some mixed signals. Anyhow, so far we see momentum for PLN as neutral/positive. Important technical levels almost unchanged: 4.03, 4.06 and 3.90.</li> <li>OPTIONS</li> <li>We have written: "Historically Zloty gains are much softer than losses and that way we see potential Zloty appreciation. Gamma deemed to fall." Nothing to add here. Moving market is the trigger which the long vanna needs. Although it seems stable for now, we feel that global sentiment, which stays vulnerable, will provide enough chances to vega hedge in future. We expect the significant jump in volatility, while breaking the 3.80/4.05 range (lower to the downside, higher at the 4.05).</li> </ul>

#### POLAND WEEKLY REVIEW

#### FINANCIAL MARKETS DEPARTMENT, BRE BANK SA

### FX CHARTS





	Money mark	,	, v	narket levels	>)				
	date	3		-	М		Υ		
MONEY MARKET		FXSW	WIBOR	FXSW	WIBOR	FXSW	WIBOR		
RATES	02/09/10	3.69%	3.81%	3.90%	3.90%	4.15%	4.14%		
	03/09/10	3.68%	3.81%	3.89%	3.90%	4.11%	6.59%		
	06/09/10	3.68%	3.81%	3.88%	6.49%	4.10%	4.14%		
	07/09/10	3.71%	3.81%	3.87%	3.90%	4.06%	4.14%		
	08/09/10	3.71%	3.81%	3.86%	3.89%	4.11%	4.14%		
RA MARKET RATES	FRA Market	: Rates (Clo	sing mid-m	arket levels)					
na manker nares	date	1X4	3X6	6X9	9X12	6X12	_		
	02/09/10	3.86%	4.02%	4.25%	4.46%	4.43%	-		
	03/09/10	3.87%	4.03%	4.26%	4.49%	4.43%			
	06/09/10	3.86%	4.03%	4.25%	4.45%	4.42%			
	07/09/10	3.89%	4.06%	4.29%	4.50%	4.45%			
	08/09/10	3.86%	4.07%	4.30%	4.51%	4.45%			
IXED INCOME MAR-	Fixed Incom	ne Market R	ates (Closir	na mid-mark	et levels)				
KET RATES	date	1	-	2	-	5	δY	1	ŊY
		WIBOR	TB	IRS	OK0112	IRS	PS0511	IRS	DS1017
	02/09/10	4.14%	3.94%	4.61%	4.32%	5.01%	5.10%	5.02%	5.48%
	03/09/10	6.59%	3.97%	4.63%	4.35%	5.04%	4.99%	5.07%	5.48%
	06/09/10	4.14%	3.94%	4.64%	4.35%	5.05%	4.99%	5.10%	5.48%
	07/09/10	4.14%	3.97%	4.57%	4.35%	4.97%	4.99%	4.97%	5.48%
	08/09/10	4.14%	3.97%	4.61%	4.35%	4.96%	4.99%	4.98%	5.48%
PRIMARY MARKET	Last Primar	v Market Ra	ites						
RATES		au. date	maturity	avg price	avg yield	supply	demand	sold	
	52W TB	10/08/30	11/08/30	96.170	3.94%	700	2592	550	•
	OK1012	10/09/01	12/10/24	90.670	4.67%	4000	6603	4000	
	PS0415	10/08/08	15/04/25	101.123	5.21%	3000	7500	3000	
	DS1019	10/06/16	19/04/25	95.807	5.79%	3000	2965	2430	
				-delta stradle		OE da		OE da	
TX VOLATILITY	date	1M	3M	-della stradio 6M	e 1Y	25-0e 1M	lta RR 1Y	25-0ei 1M	ta FLY 1Y
	02/09/10		18.25	19.00	19.25	3.75	5.50	0.75	0.95
	03/09/10	17.25	18.25	18.90	19.10	3.40	5.65	0.75	0.95
	06/09/10	17.25	18.25	18.75	19.00	3.90	5.65	0.75	0.95
	07/09/10	17.75	18.00	18.50	18.75	3.90	5.65	0.75	0.95
	08/09/10	17.50	18.00	18.90	19.10	3.65	5.15	0.75	0.95
PLN SPOT PER-	PLN spot pe								
FORMANCE		USD/PLN		bias					
	02/09/10	3.0952	3.9659	-17.43%					
	03/09/10	3.0895	3.9635	-16.99%					
	06/09/10	3.0450	3.9279	-16.25%					
	07/09/10	3.0943	3.9495	-16.72%					
	08/09/10	3.1170	3.9494	-16.79%					
	Note: parity of Mid market					share 50:50	)		
	Mid-market	νυιαιιίτη ότ	variilla optic	un strategies	>				

	Contact Details
BRE BANK SA Ul. Senatorska 18 00-950 Warszawa P.O. Box 728 Poland	Forex (BREX) - FX Spot &OptionsMarcin Turkiewicz (+48 22 829 01 84) Marcin.turkiewicz@brebank.plJakub Wiraszka (+48 22 829 01 73)Tomasz Chmielarski (+48 22 829 01 78)Fixed Income (BREP) - FRA, IRS, T-Bonds, T-BillsŁukasz Barwicki (+48 22 829 01 93) Lukasz.barwicki@brebank.plPaweł Białczyński (+48 22 829 01 86)MM (BREP) - MM, FX SwapsBartłomiej Małocha, CFA (+48 22 829 01 77) Bartlomiej.malocha@brebank.plTomasz Wołosz (+48 22 829 01 74)
Reuters Pages: BREX, BREY, and BRET Bloomberg: BRE	<u>Structured Products (BREX)</u> Jaroslaw Stolarczyk (+48 22 829 01 67) Jaroslaw.stolarczyk@brebank.pl Jacek Derezinski (+48 22 829 01 69) <u>Institutional Sales (BRES)</u> Inga Gaszkowska-Gębska (+48 22 829 12 05)
SWIFT: BREXPLPW	<b>Research</b> Ernest Pytlarczyk, PhD, CFA (+48 22 829 01 66) Research@brebank.pl Marcin Mazurek (+48 22 829 0183)
<u>www.brebank.pl</u>	Financial Markets Department         Phone       (+48 22 829 02 03)         Fax       (+48 22 829 02 45)         Treasury Department         Phone       (+48 22 829 02 02)         Fax       (+48 22 829 02 02)         Fax       (+48 22 829 02 01)         Financial Institutions Department         Phone       (+48 22 829 01 20)         Fax       (+48 22 829 04 02)         Fax       (+48 22 829 04 02)         Fax       (+48 22 829 04 03)         Custody Services         Phone       (+48 22 829 13 50)         Fax       (+48 22 829 13 50)         Fax

### Disclaimer

#### Distribution and use of this publication

The review note is based on the information available to the public. This review creates exclusively a marketing information as defined in Paragraph 9 Section 1 of the Decree of Minister of Finance dated November 20, 2009 on procedures and conditions to be followed by investment firms and banks mentioned in Article 70 Section 2 of Law on Trading in Financial Instruments dated July 29, 2005 as well as by custody banks. This review note is provided to you for information purposes only and is not intended as advice on any particular matter or as recommendation, offer or solicitation for purchase of sale of any financial instrument and should not be taken as such. BRE Bank SA, its directors, officers, executives, managers, servants or agents expressly disclaim all liability to any person in respect of any thing, and in respect of the consequences of anything, done or omitted to be done, wholly or partly, in reliance upon the whole or any part of the contents of this review note. The opinions and estimates contained herein reflect the current judgment of the autor(s) on the date of this document and are subject to change without notice. The opinions pointed in review do not necessarily correspond to the opinions of BRE Bank SA. The past performance of financial instruments is not indicative of future results. No assurance can be given that any financial instrument or issuer described herein would yield favourable investment results. BRE Bank and/or its principals or employees may have a long or short position or may transact in the financial instrument(s) and/or securities referred to herein or may trade in such financial instrument subduct or refrain from acting on the basis on any matter contained in it without taking specific independent professional advice on the particular facts and circumstances in issue. Copyright protection exists in this publication and it may not be, even partially, reproduced of distributed without the prior written agreement with BRE Bank SA.

© BRE Bank 2010. All rights reserved.