

January 10, 2014

Polish Weekly Review

Department of Economic Analysis (research)

Ernest Pytlarczyk, PhD, CFA chief economist tel. +48 22 829 01 66 ernest.pytlarczyk@mbank.pl

Marcin Mazurek, PhD senior analyst tel. +48 22 829 01 83 marcin.mazurek@mbank.pl

Piotr Bartkiewicz analyst tel. +48 22 526 70 34 piotr.bartkiewicz@mbank.pl

Marek Ignaszak analyst tel. +48 22 829 02 56 marek.ignaszak@mbank.pl

Department of Financial Markets

(business contacts)

Bartlomiej Malocha, CFA head of interest rates trading tel. +48 22 829 01 77 bartlomiej.malocha@mbank.pl

Marcin Turkiewicz head of fx trading tel. +48 22 829 01 67 marcin.turkiewicz@mbank.pl

Department of Financial Markets Sales

(business contacts)

Inga Gaszkowska-Gebska institutional sales tel. +48 22 829 01 67 inga.gaszkowska-gebska@mbank.pl

Jacek Jurczyński structured products tel. +48 22 829 15 16 jacek.jurczynski@mbank.pl

mBank S.A. 18 Senatorska St. 00-950 Warszawa P. O. BOX 728 tel. +48 22 829 00 00 fax. +48 22 829 00 33

http://www.mbank.pl

Table of contents

Our view in a nutshell Economics Dates on held forward guideness unchanged	page 2 page 3
 Rates on hold, forward guidance unchanged Fixed income 	page 4
Good level?	pago
Money market	page 5
■ Stable rates next week	
FX market	page 6
■ Back in the coma	
■ Vols collapsed	

Comment on the upcoming data and forecasts

This month's sequence of macro releases begins on Tuesday with money supply data. We expect y/y dynamics to slightly increase due to base effects which mask an on-going weakness in household deposits (very slow growth throughout the entire 2013). On Wednesday the Central Statistical Office will release CPI figures - we expect inflation to tick up due to a slight increase in fuel prices amid stable core inflation (official figure to be released by the NBP on Thursday) and low food prices. Later that day the Ministry of Finance will release preliminary budget figures for the year, confirming a slightly lower deficit. Finally, Friday brings current account data. We expect C/A balance to widen slightly, mainly due to worsened trade balance. The latter is, however, a result of seasonal factors.

Polish data to watch: January 13th to January 17th

Publication	Date	Period	mBank	Consensus	Prior
M3 y/y (%)	14.01	Dec	5.8	5.8	5.7
CPI y/y (%)	15.01	Dec	0.7	0.7	0.6
Budget performance YTD (%)	15.01	Dec			74.7
Core CPI y/y (%)	16.01	Dec	1.1	1.1	1.1
Current account (mio EUR)	17.01	Nov	-904	-1092	-466
Exports (mio EUR)	17.01	Nov	13240	13636	14622
Imports (mio EUR)	17.01	Nov	13330	13790	14569

Treasury bonds and bills auctions

Paper	Next auction	Last Offer	Yield on the prev auction (%)	Prev auction
52 Week T-bills	-	3000	3.485	3/4/2013
2Y T-bond OK0716	1/23/2014	3000	2.983	11/7/2013
5Y T-bond PS0718	1/23/2014	3100	3.690	1/9/2014
10Y T-bond DS1023	1/23/2014	2000	4.302	10/22/2013
20Y T-bond WS0429	-	150	3.464	5/16/2013

Reality vs analysts' expectations (surprise index* for Poland)



Comment

Unchanged (empty calendar). Next week brings a series of macro forecasts but only headline CPI has any potential to surprise. That being said, we believe that this time there isn't much room for surprises. For a rebound in Polish surprise index we would have to wait until next week.

^{*} Surprise index presents in a synthetic way how the market was surprised by macroeconomic releases (it is constructed on daily basis as weighted average of differences between selected releases and Bloomberg forecast consensus).



Our view in a nutshell

Fundamentals

- Available data confirm that the long-awaited recovery began at the turn of Q2/Q3.
- After GDP growth reached 1.9% in Q3, a 2.7% reading in the final quarter is possible. We are also bullish on 2014 and expect the Polish economy to grow by at least 3.2%. Consensus view has been converging to our bullish scenario.
- The upswing has recently been driven by exports that behaves much better than in previous upswing episodes (Polish economy is more competitive and more geografically diversified). Consumption has already joined and we see no obstacles for its further, gradual strenghtening. We expect the support from investment activity to kick in more substantially at the start of 2014. Private investment is to be supported by receding uncertainty, public investment is to benefit from new EU co-financed projects.
- Pension reform, along with the political cycle, opens room for fiscal stimulation. We expect significant fiscal stimulus from 2014 onwards, focused mainly on public infrastructure spending and fueled by the relaunch of EU funding. Thus, 2-3 years of solid economic growth are our baseline scenario.
- Inflation stays subdued for the next few months supporting stable NBP rates. We see potential for upside surprises in 2014, though.
- We expect first rate hikes to materialize in late 2014 as we believe that NBP projections of both GDP and inflation for 2014 are too pessimistic and an upward sloping inflation path should eventually result in tightening.

Financial markets

- Local factors, including economic upturn and liquidation of OFE assets, suggest higher liquidity risk premium on Polish bonds in the mid-term. This tendency should be backed by globally rising yields. The upward trend in yields is not going to be linear, though, creating at least some possibilities to catch correction/stabilization phases.
- In this vein, global investors may use for short term the mixed data from the U.S. economy (started with NFP) to utilize the recent rise in yields to embark on trades based on steeper curves. This also applies to Polish debt, backed additionally by still dovish MPC, positive budget surprises and low inflation.
- Zloty should gradually strenghten on the back of cyclical recovery in Poland.

mBank forecasts

	2009	2010	2011	2012	2013F	2014F
GDP y/y (%)	1.6	3.9	4.5	1.9	1.5	3.5
CPI Inflation y/y (average %)	3.5	2.8	4.3	3.7	0.9	1.7
Current account (%GDP)	-1.6	-4.5	-4.9	-3.5	-1.7	-2.3
Unemployment rate (end of period %)	12.1	12.4	12.5	13.4	13.6	13.2
Repo rate (end of period %)	3.50	3.50	4.50	4.25	2.50	3.00

	2013	2013	2013	2013	2014	2014	2014	2014
	Q1	Q2	Q3	Q4 F	Q1 F	Q2 F	Q3 F	Q4 F
GDP y/y (%)	0.5	8.0	1.9	2.7	3.1	3.3	3.5	4.0
Individual consumption y/y (%)	0.0	0.2	1.0	1.6	2.5	2.5	2.5	2.8
Public Consumption y/y (%)	-0.1	4.3	1.7	1.2	2.0	2.0	2.0	3.0
Investment y/y (%)	-2.1	-3.2	0.6	4.5	4.5	5.9	7.1	8.0
Inflation rate (% average)	1.3	0.5	1.1	8.0	1.2	1.7	1.6	2.4
Unemployment rate (% eop)	14.3	13.2	13.0	13.6	14.1	12.8	12.5	13.2
NBP repo rate (% eop)	3.25	2.75	2.50	2.50	2.50	2.50	2.50	3.00
Wibor 3M (% eop)	3.39	2.73	2.67	2.65	2.65	2.65	2.65	3.20
2Y Polish bond yields (% eop)	3.19	3.07	3.06	2.80	3.00	3.30	3.30	3.30
10Y Polish bond yields (% eop)	3.94	4.34	4.48	4.30	4.60	5.00	5.20	5.50
EUR/PLN (eop)	4.18	4.33	4.22	4.15	4.05	3.95	3.90	3.90
USD/PLN (eop)	3.26	3.32	3.12	3.07	2.99	3.10	3.20	3.25
F - forecast								



Economics

Rates on hold, forward guidance unchanged

MPC meeting was not an exciting event. Rates were left on hold and indication on future monetary policy (forward guidance) stayed the same, stipulating stability of rates at least until mid-2014.

The statement was merely a repetition of last month's one (incoming signals of economic upswing, low inflation pressure). During the conference the possibility of upward surprise in economic growth was stressed (the dominant theme is still that historical growth rates are out of reach) accompanied by no-risk scenario for inflation and stable rates in the coming months. Belka stressed that a revision of forward guidance may be linked to the publication of fresh inflation projection in March. However, the necessity of revision is not pre-determined.

For us it is striking how statically the MPC is looking at the economy. Although Belka mentioned the possibility of a rise in core inflation, he spent more time assuring the market that the MPC is not going to panic when inflation starts to rise in 2014 on statistical base effects. It is therefore clear the MPC is not going to rush for pro-active stance in the coming months (personal changes within the body are set to do nothing but freeze this consensus).

Such an attitude may be a dead end since low inflation cannot last forever. It increases with economic recovery (we believe in steeper GDP path and gradually tightening labor market) in small increments which are not so easy to disentangle from statistical base effects. Therefore we think the theme of rising core inflation is going to return in coming months. Consequently, the upward trend in inflation should – despite changes of MPC composition – result in normalization of monetary policy in the final quarter of 2014.



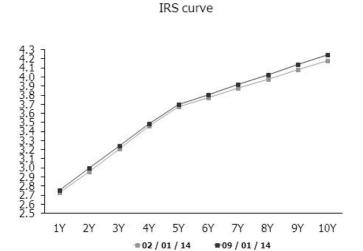
Fixed income

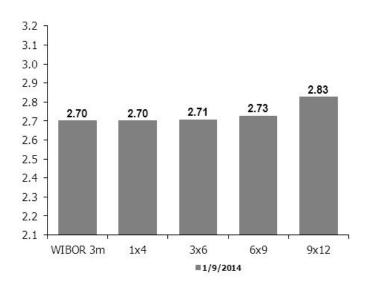
Good level?

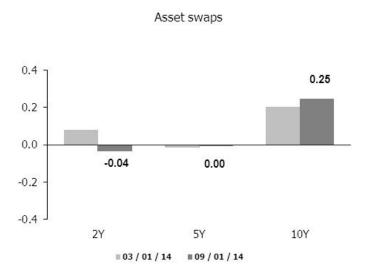
Last week we advised to buy DS1023 at 4.50%. It turned out to be highest level traded this week and it looks like that it is currently a good resistance for yields.

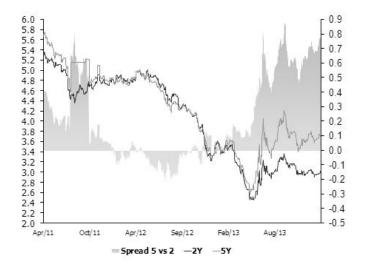
Auction results were relatively good with bid-cover ratio of 1.8. We have a funny situation, where pension funds are buying bonds on the auction only to give them back to MinFin at the beginning of February.

We still like long-end bonds, we think carry trades are good when no-one does them. Bond supply will be limited this year, curve is steep and growth/rate hikes fears are mostly priced in. We keep our recommendation to buy DS1023 on dip (in price), but move the level to 4.47% yield (as we don't believe there is a chance to buy at 4.50% anytime soon).





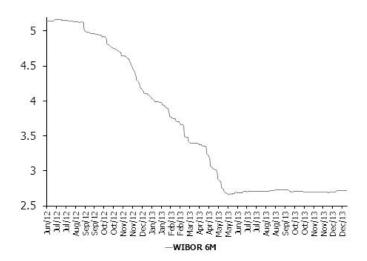


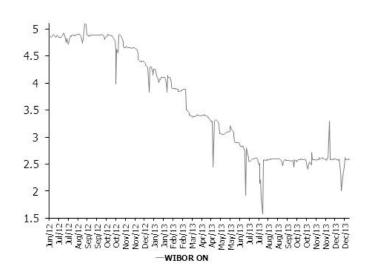


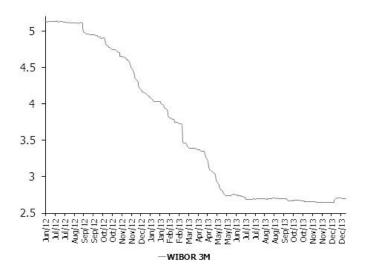


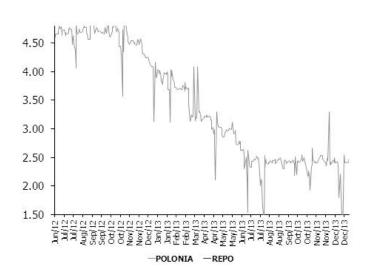
Money market

Stable rates next week Stable week for short rates while Polonia fluctuated around 2.42%. There was no additional OMO and as today's one was just a bit under bid (123.5 vs 125) there shouldn't be any additional one in the next week. Short rates should stay around 2.42%.











Forex

Back in the coma Polish Zloty lost some ground from the beginning of the year. It was viewed by some (ourselves included) as a prelude to something bigger. The reality has disappointed us, one more time. The EUR/PLN is boxed in 4.16-4.19. Shockingly low NFP gave PLN just a little push, EURPLN dropped by a half of the figure. There will be even more head scratching, and in the result EURPLN will probably stay rangy for an extended period of time.

Vols collapsed The spike from last week was really a short lived one. The sellers reemerged with a vengeance and both EUR/PLN and USD/PLN vol curves are lower considerably. 1 month EUR/PLN ATM mid is today 4.7% (0.5% lower then last Friday), 3 months EUR/PLN are 5.5 (0.3% lower) and 1 year is 7.2 (also 0.3 lower). The skew was better offered in both currency pairs. The 1year EUR/PLN 25D rr being given at 2.45%, for USD/PLN same instrument the trading level was 3.3%. With stable EUR/USD and lower EUR/USD vol the currency spread (the difference between USD/PLN and EUR/PLN vol) was massively offered with 1 year currency spread fixing 4.5/5.0 (roughly 0.4% lower than a week ago).

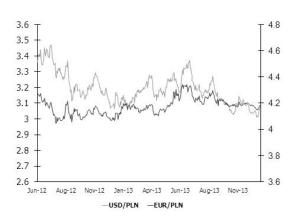
Short-term forecasts

SPOT Main supports / resistances:

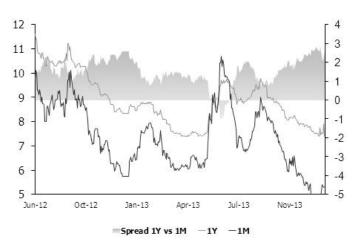
EUR/PLN: 4.1300 / 4.2000 USD/PLN: 3.0000 / 3.2000

Long EUR/PLN Still long, but the conviction is low. The momentum is simply not there. Long EUR/PLN from 4.1550 with fresh stop 4.1450 and faint hopes for 4.1950. It is purely tactical, meaning we don't have a better idea.

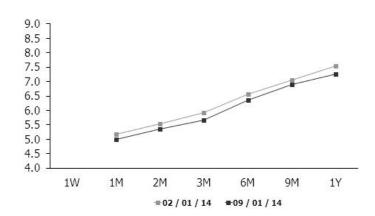
Long backend The logic of better risk/reversal of being long Vega in the backend is still there. But the current price action is proving us wrong. The backend took quite a beating but we have decided to keep it for the time being. The vols are on the lows of the year. The level that should act as support and hopefully provide some correction.



EURPLN volatility



EUR/PLN volatility curve



Bias from the old parity (%)







Market prices update

Date	Money mar	ket rates (mid	close)						FRA rates	s (mid cl	ose)		
16/2014		FXSW 3M	WIBOR 3M	FXSW 6M	WIBOR 6M	FXSW 1Y	WIBOR 1Y	1x4		6x9	9x12	12x15	6x12
17/2014 2.52 2.70 2.64 2.62 2.87 2.65 2.71 2.71 2.72 2.79 2.95 2.79 1/9/2014 2.50 2.70 2.52 2.62 2.55 2.66 2.65 2.71 2.71 2.72 2.81 2.98 2.80 1/9/2014 2.51 2.70 2.64 2.62 2.86 2.65 2.70 2.71 2.73 2.83 2.97 2.81 2.81 2.82 2.82 2.82 2.82 2.85 2.65 2.70 2.71 2.73 2.83 2.97 2.81 2.82 2.22 2.22 2.22 2.22 2.22 2.22 2.22 2.22 2.22 2.2													
18/2014 2.50 2.70 2.52 2.62 2.55 2.65 2.71 2.71 2.72 2.81 2.98 2.80 1/9/2014 2.51 2.70 2.64 2.62 2.86 2.65 2.70 2.71 2.72 2.81 2.98 2.80 1/9/2014 2.51 2.70 2.64 2.62 2.86 2.65 2.70 2.71 2.73 2.83 2.97 2.81													
1/9/2014 2.51 2.70 2.64 2.62 2.86 2.65 2.70 2.71 2.73 2.83 2.97 2.81													
Paper													
Paper				2.0.	2.02	2.00	2.00	2 0		2.70	2.00	2.0.	2.0
OK0116 11/7/2013 1/25/2016 93.73 2.98 3000 8542 3178 PS0718 1/9/2014 7/25/2018 95.10 3.69 3100 5697 3147 DS1023 10/22/2013 10/25/2023 97.57 4.30 2000 2376 1416 Fixed income market rates (closing mid-market levels) Date 1Y WIBOR 1Y T-bill 2Y IRS OK0715 5Y IRS PS0718 10Y IRS DS1023 1/3/2014 2.650 2.689 2.980 3.058 3.750 3.738 4.280 4.479 1/6/2014 2.650 2.689 2.980 3.058 3.750 3.738 4.280 4.479 1/7/2014 2.650 2.686 3.013 2.986 3.715 3.712 4.250 4.496 1/9/2014 2.650 2.670 3.000 2.965 3.695 3.690 4.245 4.491 EURPLN D-delta stradle 25-delta FLY Date				Avg. price	Avg. yield	Supply	Demand	Sold					
PS0718	52W TB	3/4/2013	8/28/2013	98.33	3.49	3000	7324	3084					
DS1023 10/22/2013 10/25/2023 97.57 4.30 2000 2376 1416	OK0116	11/7/2013	1/25/2016	93.73	2.98	3000	8542	3178					
Date	PS0718	1/9/2014	7/25/2018	95.10	3.69	3100	5697	3147					
Date 1Y WIBOR 1Y T-bill 2Y IRS OK0715 5Y IRS PS0718 10Y IRS DS1023	DS1023	10/22/2013	10/25/2023	97.57	4.30	2000	2376	1416					
1/3/2014 2.650 2.689 2.980 3.058 3.750 3.738 4.280 4.479 1/6/2014 2.650 2.689 2.980 3.058 3.750 3.738 4.280 4.479 1/7/2014 2.650 2.707 2.995 3.057 3.715 3.739 4.245 4.475 1/8/2014 2.650 2.686 3.013 2.986 3.715 3.712 4.250 4.496 1/9/2014 2.650 2.670 3.000 2.965 3.695 3.690 4.245 4.491 EUR/PLN 0-delta stradle Date 1M 3M 6M 1Y 1M 1Y 1Y 1/3/2014 5.41 5.93 6.68 7.50 7.50 2.56 0.64 1/6/2014 5.34 5.93 6.68 7.50 7.50 2.56 0.64 1/8/2014 5.33 5.88 6.58 7.40 7.40 2.50 0.63 1/9/2014 5.00 5.68 6.36 7.25 7.25 2.64 0.75	Fixed incon	ne market rate	s (closing mid	-market levels	s)								
1/6/2014 2.650 2.689 2.980 3.058 3.750 3.738 4.280 4.479 1/7/2014 2.650 2.707 2.995 3.057 3.715 3.739 4.245 4.475 1/8/2014 2.650 2.686 3.013 2.986 3.715 3.712 4.250 4.496 1/9/2014 2.650 2.670 3.000 2.965 3.695 3.690 4.245 4.491 EUR/PLN 0-delta stradle Date 1M 3M 6M 1Y 1M 1Y 1Y 1/3/2014 5.41 5.93 6.68 7.50 7.50 2.56 0.64 1/6/2014 5.29 6.21 6.68 7.93 7.93 2.52 0.64 1/8/2014 5.33 5.88 6.58 7.40 7.40 2.50 0.63 1/9/2014 5.00 5.68 6.36 7.25 7.25 2.64 0.75 PLN Spot performance Date EURPLN USDPLN CHFPLN JPYPLN HUFPLN	Date	1Y WIBOR	1Y T-bill	2Y IRS	OK0715	5Y IRS	PS0718	10Y IRS	DS1023				
1/7/2014 2.650 2.707 2.995 3.057 3.715 3.739 4.245 4.475 1/8/2014 2.650 2.686 3.013 2.986 3.715 3.712 4.250 4.496 1/9/2014 2.650 2.670 3.000 2.965 3.695 3.690 4.245 4.491 EUR/PLN 0-delta stradle 25-delta RR Date 1M 3M 6M 1Y 1M 1Y 1Y 1/3/2014 5.41 5.93 6.68 7.50 7.50 2.56 0.64 1/6/2014 5.34 5.93 6.68 7.50 7.50 2.56 0.64 1/8/2014 5.29 6.21 6.68 7.93 7.93 2.52 0.64 1/8/2014 5.00 5.68 6.36 7.25 7.25 2.64 0.75 PLN Spot performance Date EURPLN USDPLN CHFPLN JPYPLN HUFPLN CZKPLN 1/3/2014 4.1645 3.0517 3.3884 2.9253	1/3/2014	2.650	2.689	2.980	3.058	3.750	3.738	4.280	4.479				
1/8/2014 2.650 2.686 3.013 2.986 3.715 3.712 4.250 4.496 1/9/2014 2.650 2.670 3.000 2.965 3.695 3.690 4.245 4.491 EUR/PLN 0-delta stradle 25-delta RR 25-delta FLY Date 1M 3M 6M 1Y 1M 1Y 1Y 1/3/2014 5.41 5.93 6.68 7.50 7.50 2.56 0.64 1/6/2014 5.34 5.93 6.68 7.50 7.50 2.56 0.64 1/7/2014 5.29 6.21 6.68 7.93 7.93 2.52 0.64 1/8/2014 5.33 5.88 6.58 7.40 7.40 2.50 0.63 1/9/2014 5.00 5.68 6.36 7.25 7.25 2.64 0.75 PLN Spot performance Date EURPLN USDPLN CHFPLN JPYPLN HUFPLN CZKPLN 1/3/2014 4.1645 3.0517 3.3884 2.925	1/6/2014	2.650	2.689	2.980	3.058	3.750	3.738	4.280	4.479				
1/9/2014 2.650 2.670 3.000 2.965 3.695 3.690 4.245 4.491 EUR/PLN 0-delta stradle 25-delta RR 25-delta FLY Date 1M 3M 6M 1Y 1M 1Y 1Y 1/3/2014 5.41 5.93 6.68 7.50 7.50 2.56 0.64 1/6/2014 5.34 5.93 6.68 7.50 7.50 2.56 0.64 1/7/2014 5.29 6.21 6.68 7.93 7.93 2.52 0.64 1/8/2014 5.33 5.88 6.58 7.40 7.40 2.50 0.63 1/9/2014 5.00 5.68 6.36 7.25 7.25 2.64 0.75 PLN Spot performance Date EURPLN USDPLN CHFPLN JPYPLN HUFPLN CZKPLN 1/3/2014 4.1645 3.0517 3.3884 2.9253 1.3951 0.1514 1/6/2014 4.1645 3.0517 3.3884 2.9253 1.3951 0.1514 1/7/2014 4.1798 3.0688 3.3817 2.9411 1.3907 0.1521	1/7/2014	2.650	2.707	2.995	3.057	3.715	3.739	4.245	4.475				
EUR/PLN 0-delta stradle 25-delta RR 25-delta FLY Date 1M 3M 6M 1Y 1M 1Y 1Y 1/3/2014 5.41 5.93 6.68 7.50 7.50 2.56 0.64 1/6/2014 5.34 5.93 6.68 7.50 7.50 2.56 0.64 1/7/2014 5.29 6.21 6.68 7.93 7.93 2.52 0.64 1/8/2014 5.33 5.88 6.58 7.40 7.40 2.50 0.63 1/9/2014 5.00 5.68 6.36 7.25 7.25 2.64 0.75 PLN Spot performance Date EURPLN USDPLN CHFPLN JPYPLN HUFPLN CZKPLN 1/3/2014 4.1645 3.0517 3.3884 2.9253 1.3951 0.1514 1/7/2014 4.1798 3.0688 3.3817 2.9411 1.3907 0.1521	1/8/2014	2.650	2.686	3.013	2.986	3.715	3.712	4.250	4.496				
Date 1M 3M 6M 1Y 1M 1Y 1Y 1/3/2014 5.41 5.93 6.68 7.50 7.50 2.56 0.64 1/6/2014 5.34 5.93 6.68 7.50 7.50 2.56 0.64 1/7/2014 5.29 6.21 6.68 7.93 7.93 2.52 0.64 1/8/2014 5.33 5.88 6.58 7.40 7.40 2.50 0.63 1/9/2014 5.00 5.68 6.36 7.25 7.25 2.64 0.75 PLN Spot performance Date EURPLN USDPLN CHFPLN JPYPLN HUFPLN CZKPLN 1/3/2014 4.1645 3.0517 3.3884 2.9253 1.3951 0.1514 1/6/2014 4.1645 3.0517 3.3884 2.9253 1.3951 0.1514 1/7/2014 4.1798 3.0688 3.3817 2.9411 1.3907 0.1521	1/9/2014	2.650	2.670	3.000	2.965	3.695	3.690	4.245	4.491				
1/3/2014 5.41 5.93 6.68 7.50 7.50 2.56 0.64 1/6/2014 5.34 5.93 6.68 7.50 7.50 2.56 0.64 1/7/2014 5.29 6.21 6.68 7.93 7.93 2.52 0.64 1/8/2014 5.33 5.88 6.58 7.40 7.40 2.50 0.63 1/9/2014 5.00 5.68 6.36 7.25 7.25 2.64 0.75 PLN Spot performance Date EURPLN USDPLN CHFPLN JPYPLN HUFPLN CZKPLN 1/3/2014 4.1645 3.0517 3.3884 2.9253 1.3951 0.1514 1/6/2014 4.1645 3.0517 3.3884 2.9253 1.3951 0.1514 1/7/2014 4.1798 3.0688 3.3817 2.9411 1.3907 0.1521	EUR/PLN 0-	-delta stradle					25-delta RR			25-del	ta FLY		
1/6/2014 5.34 5.93 6.68 7.50 7.50 2.56 0.64 1/7/2014 5.29 6.21 6.68 7.93 7.93 2.52 0.64 1/8/2014 5.33 5.88 6.58 7.40 7.40 2.50 0.63 1/9/2014 5.00 5.68 6.36 7.25 7.25 2.64 0.75 PLN Spot performance Date EURPLN USDPLN CHFPLN JPYPLN HUFPLN CZKPLN 1/3/2014 4.1645 3.0517 3.3884 2.9253 1.3951 0.1514 1/6/2014 4.1645 3.0517 3.3884 2.9253 1.3951 0.1514 1/7/2014 4.1798 3.0688 3.3817 2.9411 1.3907 0.1521	Date	1M	3M	6M	1Y		1M	1Y		1Y			
1/7/2014 5.29 6.21 6.68 7.93 7.93 2.52 0.64 1/8/2014 5.33 5.88 6.58 7.40 7.40 2.50 0.63 1/9/2014 5.00 5.68 6.36 7.25 7.25 2.64 0.75 PLN Spot performance Date EURPLN USDPLN CHFPLN JPYPLN HUFPLN CZKPLN 1/3/2014 4.1645 3.0517 3.3884 2.9253 1.3951 0.1514 1/6/2014 4.1645 3.0517 3.3884 2.9253 1.3951 0.1514 1/7/2014 4.1798 3.0688 3.3817 2.9411 1.3907 0.1521	1/3/2014	5.41	5.93	6.68	7.50		7.50	2.56		0.64			
1/8/2014 5.33 5.88 6.58 7.40 7.40 2.50 0.63 1/9/2014 5.00 5.68 6.36 7.25 7.25 2.64 0.75 PLN Spot performance Date EURPLN USDPLN CHFPLN JPYPLN HUFPLN CZKPLN 1/3/2014 4.1645 3.0517 3.3884 2.9253 1.3951 0.1514 1/6/2014 4.1645 3.0517 3.3884 2.9253 1.3951 0.1514 1/7/2014 4.1798 3.0688 3.3817 2.9411 1.3907 0.1521	1/6/2014	5.34	5.93	6.68	7.50		7.50	2.56		0.64			
1/9/2014 5.00 5.68 6.36 7.25 7.25 2.64 0.75 PLN Spot performance Date EURPLN USDPLN CHFPLN JPYPLN HUFPLN CZKPLN 1/3/2014 4.1645 3.0517 3.3884 2.9253 1.3951 0.1514 1/6/2014 4.1645 3.0517 3.3884 2.9253 1.3951 0.1514 1/7/2014 4.1798 3.0688 3.3817 2.9411 1.3907 0.1521	1/7/2014	5.29	6.21	6.68	7.93		7.93	2.52		0.64			
PLN Spot performance Date EURPLN USDPLN CHFPLN JPYPLN HUFPLN CZKPLN 1/3/2014 4.1645 3.0517 3.3884 2.9253 1.3951 0.1514 1/6/2014 4.1645 3.0517 3.3884 2.9253 1.3951 0.1514 1/7/2014 4.1798 3.0688 3.3817 2.9411 1.3907 0.1521	1/8/2014	5.33	5.88	6.58	7.40		7.40	2.50		0.63			
Date EURPLN USDPLN CHFPLN JPYPLN HUFPLN CZKPLN 1/3/2014 4.1645 3.0517 3.3884 2.9253 1.3951 0.1514 1/6/2014 4.1645 3.0517 3.3884 2.9253 1.3951 0.1514 1/7/2014 4.1798 3.0688 3.3817 2.9411 1.3907 0.1521	1/9/2014	5.00	5.68	6.36	7.25		7.25	2.64		0.75			
1/3/2014 4.1645 3.0517 3.3884 2.9253 1.3951 0.1514 1/6/2014 4.1645 3.0517 3.3884 2.9253 1.3951 0.1514 1/7/2014 4.1798 3.0688 3.3817 2.9411 1.3907 0.1521	PLN Spot p	erformance											
1/6/2014 4.1645 3.0517 3.3884 2.9253 1.3951 0.1514 1/7/2014 4.1798 3.0688 3.3817 2.9411 1.3907 0.1521	Date	EURPLN	USDPLN	CHFPLN	JPYPLN	HUFPLN	CZKPLN						
1/7/2014 4.1798 3.0688 3.3817 2.9411 1.3907 0.1521	1/3/2014	4.1645	3.0517	3.3884	2.9253	1.3951	0.1514						
	1/6/2014	4.1645	3.0517	3.3884	2.9253	1.3951	0.1514						
1/8/2014 4.1789 3.0717 3.3765 2.9272 1.3923 0.1521	1/7/2014	4.1798	3.0688	3.3817	2.9411	1.3907	0.1521						
	1/8/2014	4.1789	3.0717	3.3765	2.9272	1.3923	0.1521						
1/9/2014 4.1776 3.0695 3.3787 2.9240 1.3912 0.1523	1/9/2014	4.1776	3.0695	3.3787	2.9240	1.3912	0.1523						

Disclaimer

Distribution and use of this publication The review note is based on the information available to the public. This review creates exclusively a marketing information as defined in Paragraph 9 Section 1 of the Decree of Minister of Finance dated November 20, 2009 on procedures and conditions to be followed by investment firms and banks mentioned in Article 70 Section 2 of Law on Trading in Financial Instruments dated July 29, 2005 as well as by custody banks. This review note is provided to you for information purposes only and is not intended as advice on any particular matter or as recommendation, offer or solicitation for purchase of sale of any financial instrument and should not be taken as such. mBank SA, its directors, officers, executives, managers, servants or agents expressly disclaim all liability to any person in respect of any-thing, and in respect of the consequences of anything, done or omitted to be done, wholly or partly, in reliance upon the whole or any part of the contents of this review note. The opinions and estimates contained herein reflect the current judgment of the author(s) on the date of this document and are subject to change without notice. The opinions pointed in review do not necessarily correspond to the opinions of mBank SA. The past performance of financial instruments is not indicative of future results. No assurance can be given that any financial instrument or issuer described herein would yield favourable investment results. mBank and/or its principals or employees may have a long or short position or may transact in the financial instrument(s) and/or securities referred to herein or may trade in such financial instruments with other customers on a principal basis. No client or other reader should act or refrain from acting on the basis on any matter contained in it without taking specific independent professional advice on the particular facts and circumstances in issue. Copyright protection exists in this publication and it may not be, even partially, reproduced of distr

7